


Print on 8.5" x 11" paper or cardstock and cut out. Fold around straw and glue two ends together.



Print on 8.5" x 11" paper or cardstock and cut out. Fold around straw and glue two ends together.









































Print on  $8.5^{\circ}$  x  $11^{\circ}$  paper or cardstock, cut out and write message in space available. Use a hole punch on the left side, and tie to a gift with ribbon or string.



Print on  $8.5^{\circ}$  x  $11^{\circ}$  paper or cardstock, cut out and write message in space available. Use a hole punch on the left side, and tie to a gift with ribbon or string.



Print on 8.5" x 11" paper or cardstock and cut out. Optional: place in a 4" x 6" frame for display.






Print on 8.5" x 11" paper or cardstock and cut out. Optional: place in a 4" x 6" frame for display.






Print on 8.5" x 11" paper or cardstock, cut out, fold in half and write in blank space available.



Print on 8.5" x 11" paper or cardstock, cut out, fold in half and write in blank space available.



Print on 8.5" x 11" paper or cardstock, cut out and tape to a toothpick.

















Print on 8.5" x 11" paper or cardstock, cut out and tape to a toothpick.















